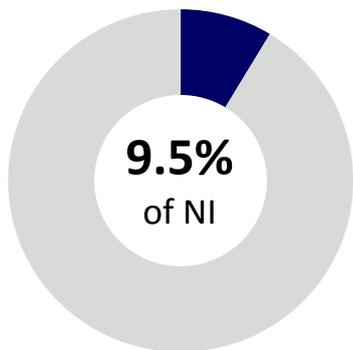


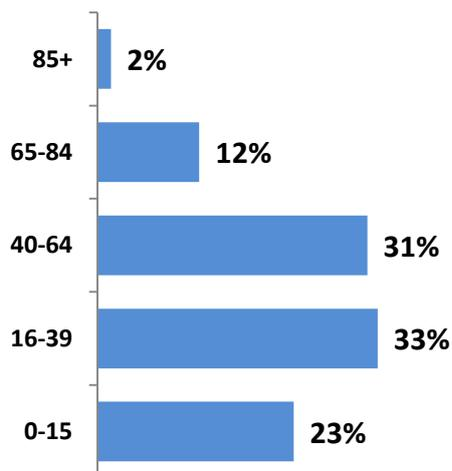
Newry, Mourne and Down (LGD2014)

Population Age Health



171,500 population

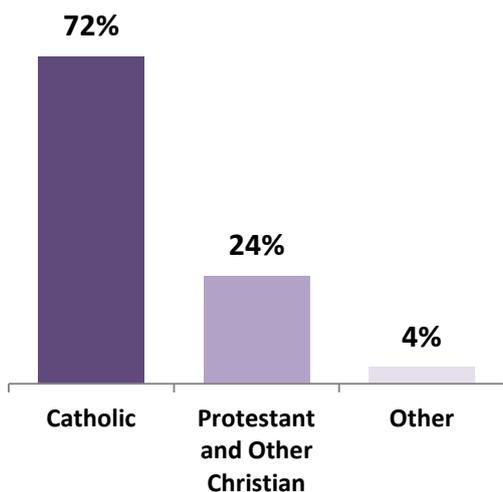
(12% increase from 2001)



20%
had a long-term health problem or disability that limited their daily activities

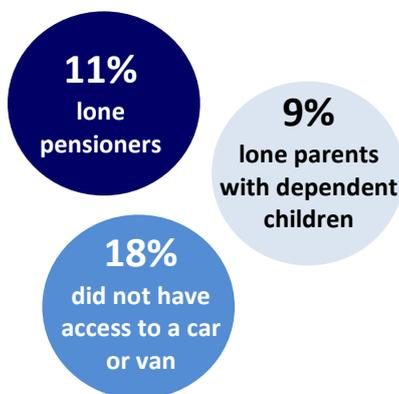
12%
provided unpaid care to family, friends, neighbours or others

Religion or religion brought up in

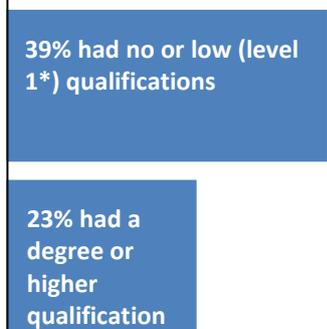


Households Qualifications Labour Market

Percentage of households

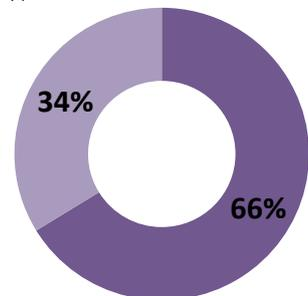


Aged 16 and over



*Level 1 is 1-4 O Levels/CSE/GCSE (any grades) or equivalent

Aged 16 - 74



■ Economically active
■ Economically inactive

Source: [Census 2011](#)